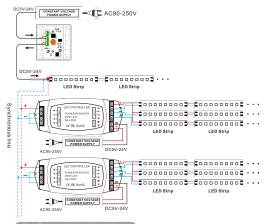
3) Repeaters connected to 1CH LED Wall Dimmer:



7、Exception Handles

Malfunction	Causation	Solution
No Light	1.No power from the socket 2.Reverse connection of power +/- 3. Wrong or loose connection	1.Check the socket 2,Modify the connection 3,Check connection
Brightness of the LED is not even	Output wire too long, voltage drops Wire diameter too slim, voltage drops. Power supplier overloads A,Controller overload	Reduce cable or use loop connection. Acalculate the current and change to a wider wire Change to another large power supplier Add a power repeater

8、After-Sales

From the day you purchase our products within 3 years, if being used properly in accordance with the instruction, and quality problems occur, we provide free repair or replacement services except the following cases:

1. Any defects caused by wrong operations.

2. Any damages caused by inappropriate power supply or abnormal voltage.

3. Any damages caused by unauthorized removal, maintenance, modifying circuit, incorrect connections and replacing chips.

4. Any damages due to transportation, breaking, flooded water after the purchase.

5. Any damages caused by earthquake, fire, flood, lightning strike etc force majeure of natural disasters.

6. Any damages caused by negligence, inappropriate storing at high temperature

- natural disasters.

 6. Any damages caused by negligence, inappropriate storing at high temperature and humidity environment or near harmful chemicals.

 7. Product has been updated.



LED Constant Voltage Power Repeater User Manual





(Please read through this manual carefully before use)

LED Power Repeater is suitable for all of our company's power-output style controllers' power expansion, it accepts PWM control, the control quantity of LED lights would be twice as much by adding one more power repeater, unlimited quantity of power repeater to be connected theoretically. Also, the power repeater of constant voltage model and constant current model could be connected freely, suitable for synchronized controlling on

2. Specifications

Model	Constant voltage 5A	Constant voltage 8A
Input voltage	DC5V-24V	DC5V-24V
Max load current	5A/CH×3	8A/CH×3
Max output power	75W(5V)180W(12V)360W(24V)	120W(5V)288W(12V)/580W(24V)
Dimension	L125×W45×H36(mm)	L165×W56×H36 (mm)
Package Size	L130×W47×H42(mm)	L170×W60×H40 (mm)
Weight (G.W)	105g	150g

3、Basic Features

- 1. 3 Channels RGB output, 5A/CH, total 15A;8A/CH, total 24A.
- 2. Accept PWM control.
- 3. Unlimited connection quantity theoretically, unlimited power output expansion.
- 4. Maximum length from controller to repeater can be 500 meters.
- 5. Power loss memory function.
- 6. 3000V optoelectronic isolation

LED Constant Voltage Power Repeater

LED Constant Voltage Power Repeater

Please don't install this controller in lightening, intense magnetic and high-voltage fields.

1.To reduce the risk of component damage and fire caused by short circuit, make sure

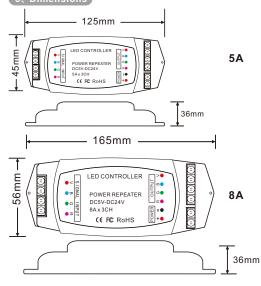
- correct connection.
- 2. Always be sure to mount this unit in an area that will allow proper ventilation to ensure a fitting temperature.

 3.Check if the voltage and power adapter suit the controller.

- (please select DC12-24V power supply with constant voltage)
 4.Don't connect cables with power on; make sure a correct connection and no short circuit checked with instrument before power on.

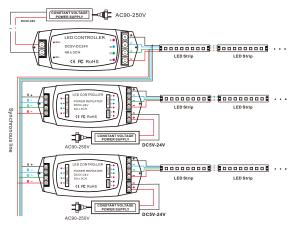
 5. Please don't open controller cover and operate if problems occur.
- The manual is only suitable for this model; any update is subject to change without prior

(5、Dimensions)



6、Conjunction Diagram

1)5A Repeaters connected to RGB controller:



2) 8A Repeaters connected to RGB controller:

